



Content

FedEx Services	03
– International Services	03
– Value-Added Services	04
Rates & Transit Times	05
– Fuel Surcharge	06
Packaging Solutions	07
– Packaging Tips	09
Automation Tools	10
FedEx User ID and Password	10
Scheduling Pickups	11
Air Waybill	12
– Packaging and Shipment Details	13
– Billing Details	14
FedEx Global Trade Manager	17
Commercial Invoice	18
FedEx® Tracking	19
Other Tracking Options	20
FedEx® Mobile App	20
FedEx Delivery Manager	21
FedEx Delivery Signature Options™	22
More Information	23
Condition of Carriage	23
Sanctioned Countries	23

International Services

FedEx Express offers a flexible range of international express services for reliable, time and day-definite, door-to-door, customs-cleared delivery to over 220 countries and territories worldwide.

Service	Description	Transit Times	Service Features
FedEx International First	Whenever you need the fastest transit time with an early morning delivery, use FedEx International First and benefit from a premium, door-to-door customs cleared and time-definite service.	An early morning delivery service typically in 1 to 2 business days.	Proof of delivery Money Back Guarantee Shipment tracking Customs clearance included
FedEx International Priority	Fast, time-definite, customs-cleared, door to door service for sending documents and shipments up to 68 kg per unit.	Delivery typically within 1 to 3 business days, by the end of business day	Proof of delivery Money Back Guarantee Shipment tracking Customs clearance included
FedEx International Priority Freight	Fast, time-definite, customs-cleared, premium air freight service. At least one item must weigh over 68 kg or exceed the maximum dimension for FedEx International Priority service.	Delivery typically within 2 to 4 business days	Proof of delivery Money Back Guarantee Shipment tracking Customs clearance included
FedEx International Economy	Economical, time-definite, customs cleared, door-to-door service for worldwide shipments up to 68 kg per shipment.	Delivery typically in 3 to 4 business days	Proof of delivery Money Back Guarantee Shipment tracking Customs clearance included
FedEx International Economy Freight	Economical, time-definite, customs-cleared, air freight service. At least one item must weigh over 68 kg or exceed the maximum dimension for FedEx International Economy service. Pickup and delivery options include door-to-door, door-to-airport, airport-to-airport and airport-to-door.	Delivery typically within 6 business days	Proof of delivery Money Back Guarantee Shipment tracking Customs clearance included
FedEx 10kg Box FedEx 25kg Box	Easy to assemble, convenient boxes offering optimum protection during transportation. This flat-rate pricing option uses FedEx International Priority service.	Delivery typically within 1 to 3 business days, by the end of business day	Express delivery service to over 220 countries and territories worldwide.

Note:

- To check the service availability and transit times, go to 'Get Rates & Transit Times' on fedex.com/ke or call FedEx Customer Service at 800 722220.
- For details on the Money Back Guarantee, go to FedEx Conditions of Carriage.
- Maximum declared value may vary depending on the country/territory of destination. For more information, call FedEx Customer Service at 800 722220.

Value-Added Services

You can customize your shipment to your needs (or the needs of your recipients) with value added services from FedEx Express. The following are descriptions of the fees.

Service	Description	Fees ⁽²⁾ (KES)
Dipomatic Bag (Diplomatic Mail) ⁽¹⁾	We accept diplomatic shipments between embassies and consulates of the same country/territory for delivery by International Priority service. As per the Vienna Convention of 1961, Diplomatic Bags receive diplomatic immunity from inspection or delay.	Free
FedEx Electronic Trade Documents*	With FedEx Electronic Trade Documents (ETD) you can streamline your international shipments by uploading your customs documentation electronically. ETD reduces the amount of paper you print for each shipment, allows for faster pickup and helps to pre-clear your shipments, reducing the risk of your shipment being delayed in customs. ETD feature needs to be activated within your automated shipping tool.	Free
FedEx International Broker Select Option ⁽¹⁾	A fee applies to FedEx International Broker Select (BSO) shipments when all of the following occur: • A broker (other than FedEx Express or FedEx Express designated) clears the shipment. • FedEx Express picks up the shipment at the customer's broker location and delivers it to the final consignee. • The consignee's location is served by a different clearance point than the broker's clearance point.	KES 5,100 + V.A.T. per shipment
Hold at FedEx Location ⁽¹⁾	As an alternative to a business or residential delivery, you can choose Hold at FedEx Location (HAL), and have recipients pick up their shipments at a FedEx Express location. For more details, contact FedEx Customer Service at 800 FedEx (800 33399).	Free
FedEx Customs Brokerage Services	FedEx Express offers a seamless standard customs clearance process to enable on- time delivery of your goods. We also offer a range of specialised inbound clearance solutions subject to an additional fee (VAT may apply at the applicable rate).	You can find more information on fedex.com/ke/ancillaryservices
FedEx Global Returns® or FedEx Import Shipping Print Label ⁽¹⁾	Create return or import shipping labels on your computer or shipping system. Then simply print and provide the label to your customer or send it as PDF via email.	Free
FedEx Global Returns® or FedEx Import Shipping Email Label ⁽¹⁾	Create return or import shipping labels and allow your customers to access these electronically and edit them as needed.	KES 102 per label



Your customers can receive their shipments when and where it is convenient for them, through FedEx Delivery Manager. For details, see page 21.

⁽¹⁾ Service availability and transit times may vary by postal code. Please call Customer Service for service availability and precise transit times in your area.

⁽²⁾ All fees are exclusive of VAT.

^{*} Available for export shipments only

Rates and Transit Times

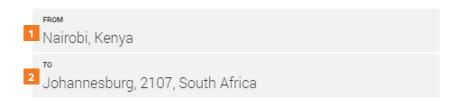
To get transit times and rates, follow the instructions detailed below. Start by going to 'Get Rates & Transit Times' on fedex.com/ke, on the main menu under 'Shipping'. You don't need to login for this. However, in order to view your personalized rates you need to login first.

Please refer to page 10 to read instructions on how to create User ID and password.

1. Ship From / To

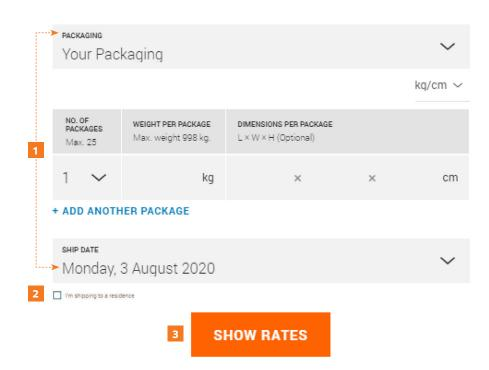
- 1 From: Enter the address details location of origin (postal code or city).
- 2 To: fill in the details of the destination location (postal code or city.

Tell us about your shipment.



2. Package and Shipment Details

- 1 Enter the package details: type of packaging, numbner of packages, weight and ship date.
- 2 Select "I'm shipping to a residence", if you are shipping to a residential address.
- 3 Click on "Show Rates" to see the services available and the applicable quote and delivery times.



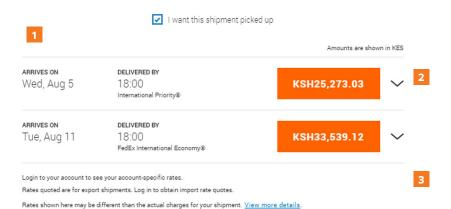
Please Note

- If you need a transit time for a service with special handling options not listed, please contact Customer Service.
- If your shipment contains a dangerous good, please contact Customer Service for assistance.
- Annual reports, brochures and newspapers are among a variety of documents deemed by some governments
 to have a commercial value. They are considered to be products rather than documents or letters by Customs,
 and may require additional documentation and time for import/export clearance. For the most accurate transit
 time results, please search for your document type among the product categories.

3. Rates and Transit Times Details

- 1 Service options, applicable rates and delivery times are displayed.
- 2 You can see the rate breakdown by clicking on the arrow next to the orange button.
- 3 Choose your preferred option and finalize the shipment.

Here are the rates and delivery dates for shipments sent Tuesday, 4 August 2020



Fuel Surcharge

Go to fedex.com/ke/fuelsurcharge to get updated information on the fuel surcharges applicable on international shipments.



Go online to get quotes for rates and transit time quotes

Go to fedex.com/ke and select 'Get Rates and Transit Times' from the Shipping Tab

Packaging Solutions

Choose from our range of ready-to-use, self-sealing packaging in a choice of shapes and sizes. They are available free of charge for your international shipments with FedEx Express.

nvelope (window)* up to 60 unfolded pages of standard A4 vork. eight (including contents, eentation and the envelope) must not 500 gm. ecial FedEx Envelope rate only applies 00 gm. e 'FedEx Envelope' box in Section 5 of ernational Air Waybill. I measurements: Height 24.1 cm, 31.8 cm. ak* eer documents or other compact items.	500 gm	Extra Large Pak	 FedEx XL Poly Pak* Water-resistant packaging for soft, light and bulky shipments. Total weight (including contents, documentation and packaging) must not exceed 2.5 kg. A special FedEx Pak rate applies up to 2.5 kg. Dimensional-weight pricing is applicable for FedEx Pak shipments exceeding 940 cubic inches or 15,400 cubic centimeters in volume. Mark the 'FedEx Pak' box in Section 5 of the International Air Waybill. Internal measurements: Height 44.4 cm, Width 52.7 cm. 	2.5 kg
er documents or other compact items.			_	
eight (including contents, entation and packaging) must not 2.5 kg. al FedEx Pak rate applies up to 2.5 kg. ne 'FedEx Pak' box in Section 5 of the cional Air Waybill. I measurements: Height 30.5 cm, Width n.	2.5 kg	Boxes in a variety of sizes	FedEx Small Box • Self-assembly box designed to hold a single reel of magnetic tape, small documents, catalogs, file folders, videotapes and CDs. • Mark the 'FedEx Box' box in Section 5 of the International Air Waybill. • Internal measurements: Height 27.6 cm, Width 31.1 cm, Depth 3.8 cm.	9 kg
added Pak* Red envelope intended for heavier Rents that require additional protection. FedEx Pak rate applicable. I dimensions: Height 29.8 cm, Width	2.5 kg	Federal Environ	 The minimum weight charged is 1 kg. FedEx Medium Box Self-sealing box designed for binders, books or large documents. Mark the 'FedEx Box' box in Section 5 of the International Air Waybill. Internal measurements: Height 29.2 cm, Width 	9 kg
I me ade ed ent Fee	ded Pak* envelope intended for heavier s that require additional protection. dEx Pak rate applicable.	ded Pak* envelope intended for heavier s that require additional protection. dEx Pak rate applicable. 2.5 kg	ded Pak* envelope intended for heavier s that require additional protection. dEx Pak rate applicable.	 easurements: Height 30.5 cm, Width lnternal measurements: Height 27.6 cm, Width 31.1 cm, Depth 3.8 cm. Weight limit: 9 kg. The minimum weight charged is 1 kg. FedEx Medium Box Self-sealing box designed for binders, books or large documents. Mark the 'FedEx Box' box in Section 5 of the International Air Waybill.

Shipping Need	Our Solution	Weight Limit	Shipping Need	Our Solution	Weight Limit
Large Box	 FedEx Large Box Self-sealing box designed for large stacks of paper, computer print outs, machine parts, etc. Mark the 'FedEx Box' box in Section 5 of the International Air Waybill. Internal measurements: Height 31.4 cm, Width 45.4 cm, Depth 7.6 cm. Weight limit: 13 kg. The minimum weight charged is 1 kg. 	13 kg	10kg Box	FedEx 10kg Box and FedEx 25kg Box Strong boxes to help your shipments arrive in good shape. For a flat rate, you can ship these double walled boxes to more than 220 countries and territories via FedEx International Priority. Note: FedEx 10kg and 25kg are not available or domestic services	
Large Box	 FedEx A4 Box Self-sealing box designed for customers who ship items internationally where the style is preferred. Mark the 'FedEx Box' box in Section 5 of the International Air Waybill. Internal measurements: Height 34.9 cm, Width 46.2 cm, Depth 7.6 cm. Weight limit: 9 kg. The minimum weight charged is 1 kg. 	9 kg	10kg Box	 FedEx 10kg Box A fixed rate via FedEx International Priority Service up to 10 kg. Mark the 'FedEx 10kg Box' box in Section 5 of the International Air Waybill. Internal measurements: Height 40.16 cm, Width 32.86 cm, Depth 25.8 cm. Bill Sender, Consignee or Third Party and Single Piece shipments only. 	10 kg
Packaging for plans, posters, fabric rolls, charts or blueprints Tube	FedEx Tube • Self-sealing tube ideal for drawings, blueprints, charts, photographs, fabric samples and any other items that are better rolled than folded. • Mark the 'FedEx Tube' box in Section 5 of the International Air Waybill. • Internal measurements: Height 96.5 cm, Width 15.2 cm, Depth 15.2 cm. • Weight limit: 9 kg. • The minimum weight charged is 4 kg.	9 kg	25kg Box	 FedEx 25kg Box A fixed rate via FedEx International Priority Service up to 25 kg. Mark the 'FedEx 25kg Box' box in Section 5 of the International Air Waybill. Internal measurements: Height 54.76 cm, Width 42.06 cm, Depth 33.49 cm. Bill Sender, Consignee or Third Party and Single Piece shipments only. 	25 kg

Packaging Tips

To ensure your consignments arrive on time and in good condition, it is vital you take time to pack and label them correctly.

Do

- a. Only use rigid cartons in good condition with all edges intact.
- b. Don't exceed the weight specifications for your box.
- c. Pack contents in the centre of the carton, cushioned on all sides using polystyrene chippings or bubble wrap. Ensure that the items not fitting into cartons or have sharp edges and protrusions are thoroughly wrapped, with taped corrugated panels or pads.
- d. If you send liquids, check that the cases are hermetically sealed.
- e. For the shipping of fragile goods, we suggest the use of wooden cases and separators inside. Include inside the carton a document (e.g. business card or letterhead) that carries your address, and both your and your recipient's telephone numbers.
- f. Tape all seams and flaps well, with pressure-sensitive plastic tape. Tape should be at least 5.1 cm wide, but preferably 7.6 cm wide.
- g. If finishes could be damaged or soiled in transit, place them in a protective container.

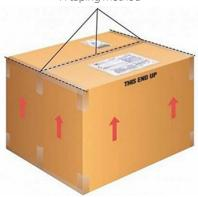
Don't

- a. Don't ship light weight gift boxes unless packed in stronger cartons.
- b. Don't ship packages smaller than 18 cm x 10 cm x 5 cm. Instead, pack small items into larger cartons.
- c. Never use cellophane tape, masking tape, string or rope, and avoid duct tape and kraft-paper tape for sealing.

Measuring Length and Girth

The length and girth formula is simple: Packages can be up to 274cm in width and 330cm in height and girth combined (girth = $2 \times height + 2 \times width$)

H taping method



Automation Tools

Online tools that automate the entire shipping process and guide you with your airway bills, commercial invoices and any other customs documentation you may need. Access our online automation tools by logging in at fedex.com/om or see below for instructions on creating a User ID and Password.

FedEx User ID and Password

fedex.com is a complete online resource for shipping solutions, information and support to help you optimize your shipping and your business. Register for a FedEx login to manage all your shipping requirements easily. Remember to save your answers to the secret questions in case you need them later. You can login directly if you have an existing FedEx User ID and Password.

Online Shipping Solution

Ship adhoc with FedEx Ship Manager Lite- no registration required or use the benefits of a Login to re-use your addresses and get customised rates. FedEx Ship Manager at fedex.com caters for more complex shipping and reporting needs if you ship more frequently.

Features/Benefits	FedEx Ship Manager Lite	FedEx Ship Manager™ at fedex.com
For new and infrequent shipper	✓	
For frequent shipper		✓
FedEx account required	✓	✓
Login with User ID and Password		✓
Get rates and transit times	✓	✓
Schedule a pickup	✓	✓
Receive status nofitications	✓	✓
Prepare customs documentation		✓
Store contact details	✓	✓
Review shipping history and reports		✓
Send 1 package (up to 68kg) per shipment	✓	✓
Send multiple packages in one shipment		✓
Send freight shipments (above 68kg)		√

FedEx Electronic Trade Documents (ETD)

ETD* is a feature within the FedEx Ship Manager (FSM) shipping tool that reduces customs clearance delays by allowing you to submit customs documentation electronically, so you no longer need to print multiple copies. In a world where business moves at the speed of a click, filing important international documents electronically helps you save time, paper and money.

Benefits of ETD

- · Prepare your customs documents electronically.
- · Simplify and enhance the international shipping process.
- · Reduce risk of customs clearance delays.
- Reduce your carbon footprint and save time and money
- · Minimize risk of lost, missing or damaged trade records.
- We may notify you if your shipment is going to be delayed by customs clearance.
- · Quicker pick-up time due to simple process.
- * For countries that require paper copies for customs clearance, you can benefit from Electronic with Original (EWO), which also enables you to seamlessly upload your customs documentation. EWO gives you access to all countries that ETD doesn't support. When you chose the country you are shipping to, the system will default automatically to EWO if it's not ETD supported.

Scheduling Pickups

To schedule a pickup, login to fedex.com/om with your User ID and Password. If you do not have a FedEx User ID and Password, please refer to page 10 for directions on creating them.

- a. Click on 'Schedule a Pickup', which appears on the menu under 'Ship'.
- b. Fill in the details required, including the pickup address and shipment information, and click on 'Schedule pickup'.
- c. Confirmation of the pickup can be sent to up to four email addresses.
- * Available for export shipments only



Discover our automation tools that simplify shipping for you – visit page 10.

Air Waybill

To create an Air Waybill:

- a. Login to fedex.com/ke for details with your User ID and Password. If you do not have a FedEx User ID and Password, please refer to the section on page 10 for directions on creating them.
- b. Click on the 'Ship' icon.
- c. Follow the steps detailed below.

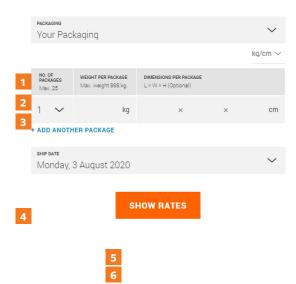
My Shipping Profiles

- a. Save all the details when you want to ship a similar shipment (same weight/dimensions) repeatedly to the same recipient.
- b. Select the profile you want to ship to if already created, or fill in the details for a new recipient as detail1ed below.

1. From (Sender's information)

Select a sender from your Address Book using the Saved Senders, Contact ID, Company or Contact Name drop-down menus.

- 1 Company: mention the company name if the shipment is sent from a business.
- 2 Contact name: enter the contact name of the individual representing the business.
- Address details: give the sender's address details, including postal code and city.
- 4 Phone number: mention the sender's contact number (valid landline/mobile number).
- **Save as my default address:** select this field to designate the sender as the default sender for future shipments.
- **Save new sender in address book:** select this field to designate the sender as the default sender for future shipments.



To (Recipient's information)

- 1 Company: mention the company name if the shipment is sent to a business.
- 2 Contact name: enter the name of the contact person representing the business.
- Address details: give the recipient's address details, including postal code and city.
- 4 Phone number: mention the recipient's contact number (valid landline/mobile number).

My Shipment Profiles

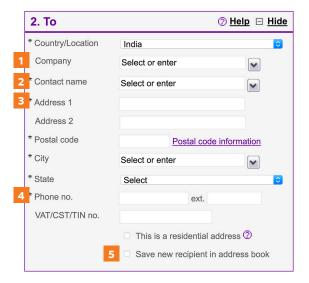
Select

My shipment

Fast Ship)

profiles (formerly

5 Save new recipient in address book: save the recipient for future use.





⑦ Help □ Hide

Ship

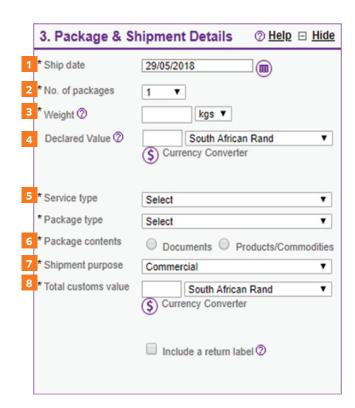
3. Package and Shipment Details

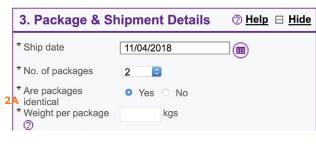
- 1 Ship date: specify the date for sending the shipment.
- **No. of packages:** mention the number of boxes/packages being shipped. When it's more than one box/package, an additional section opens up asking 'Are packages identical?'
 - 2A If 'Yes': mention the weight per package.
 - **2B** If 'No': an additional section opens up to capture the weight unit, quantity, dimensions and carriage value. To add more details, use the 'Add row' tab.
- **Weight:** mention the total weight of all the boxes/packages together in kilograms.
- 4 Declared Value: fill in the replacement cost of your shipment's contents*.
- **Service type:** choose the service to move the shipment from the origin country, depending on the urgency, weight and size of the shipment.

- **Package contents:** select 'Documents' or 'Products/Commodities'. If 'Documents' is selected, the document description needs to be checked.
- **Shipment purpose:** mention whether it is a Commercial (has a commercial intent) or a Personal (has no commercial intent) shipment.
- **Total customs value:** enter the selling price or the market value of the shipment's contents. This value should be the same on the shipping documents and the Commercial Invoice (CI) available on FedEx Ship ManagerTM at fedex.com.

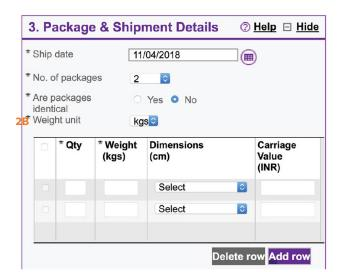
Additional information to enter

- Package type: select the packaging in which the shipment is being sent select 'Your Packaging/ FedEx Packaging' (name available on the packaging). See page 9 for details on FedEx packaging, or click here to order FedEx supplies.
- **Dimensions:** choose a saved dimensions profile from the drop-down menu or click 'Enter dimensions manually'.



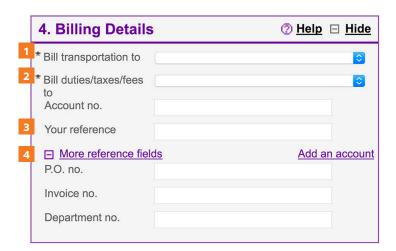


* The declared value for carriage represents the maximum liability for FedEx in connection with that shipment. Exposure to and risk of loss in excess of the declared value is assumed by the shipper. This value should be the same on the shipping documents and the Commercial Invoice (CI) available on FedEx Ship Manager at fedex.com. The carriage value must not exceed the customs value.



4. Billing Details

- 1 Bill transportation to: select the account number from the drop-down menu for the billing of the shipment. If you select 'Recipient' or 'Third Party', please enter the 9-digit FedEx account number of the recipient or third party to bill in the 'Account no.' field.
- 2 Bill duties/taxes/fees: choose the account number to bill for an international shipment's duties, taxes and fees. If you select 'Recipient' or 'Third Party', please enter the 9-digit FedEx account number to bill in the 'Account no.' field.
- **Your reference:** enter any relevant reference information, such as a customer number used by the sender if any.
- 4 More reference fields: use these fields to enter a P.O. number, an invoice number and a department number, as per your requirement.
 - a. References can be used for tracking and reporting purposes
 - b. All references, except Invoice no., print on your FedEx Express and FedEx Express Freight Services invoices
 - c. References print on all shipping labels except plain paper FedEx Express international labels, which include only one reference field.



Special Services (optional)

If your shipment requires special handling, please select the instructions with regard to the pickup, processing and delivery. Click on 'Edit' to expand the section, and enter any additional special handling comments that you may require.

5. Pickup/Drop-off

- **Schedule a pickup:** select this option if you do not have a regularly scheduled pickup at your location. Enter or select the date of your pickup. Only those days that qualify for pickup of your shipment can be selected on the calendar. If the date you need is not available, please call FedEx Customer Service at 800 722220 to schedule your pickup.
- **Drop off package at a FedEx location:** choose this option if you plan to drop off your package. You will be able to see the nearest FedEx location for your shipments.
- **Use an already scheduled pickup/Schedule a pickup later:** select any of these option if you are a FedEx account holder and already have scheduled a previous pickup request on fedex.com/ae.

Shipment Notifications (optional)

You can send an email to the sender, recipient or any additional recipient, indicating the status of your shipment. To allow shipment notifications, click 'Edit' to expand the section, and enter all the information required.

1 Notify Sender/Recipient via:

- a. Select the format type for your email notifications.
- b. Enter the email addresses of the sender and recipient, and select the email language from the drop-down menu.
- 2 Notification type: select the type of notification you would like to receive
 - a. 'Ship': indicates that the shipment's information has been sent to FedEx.
 - b. 'Tendered': indicates when FedEx picked up the shipment.
 - c. 'Exception': indicates any exception that may cause a delivery delay.
 - d. 'Estimated Delivery': indicates that the pickup has been successfully scheduled.
 - e. 'Delivery': indicates that the shipment has been delivered.

3 Add additional recipients

Select this option if you want to send notifications to two additional contacts. Please select 'Choose the email language' for each from the drop-down menus.

4 Add a personal message

You can add a personal message to your email notifications by entering up to 120 characters.

Special Services (optional)

② <u>Help</u>
⊕ <u>Edit</u>

Please enter required shipment information prior to selecting special services.

5. Pickup/Drop-off

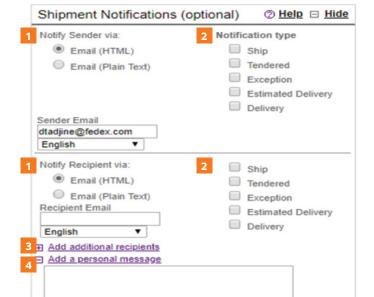
Help
 Hide

- 1 O Schedule a pickup
- Drop off package at a FedEx location
- Use an already scheduled pickup/Schedule a pickup later

Shipment Notifications (optional)



Send an email to yourself, the recipient or others indicating the status of your shipment.



Rates & Transit Times (optional)

Use our simple solution to obtain a rate quote and determine the expected delivery date and time for your shipment.

Click 'Calculate' to get the estimated shipping costs and delivery for your shipment. The rate you receive may be different from the billed charges for your shipment based on the actual shipment weight, dimensions and other details.

6. Customs Documentation

Commercial Invoice

The Commercial Invoice is the most common document required for clearing your shipments through customs. It is typically required for shipments of non-document commodities, but this varies by country, size, weight, quantity and value.

7. Complete your Shipment

- 1 Select 'Create a Shipment Profile' to store the shipment information (i.e. recipient, package, etc.) as a Shipment Profile that you can use for future shipments. Enter a unique profile nickname.
- 2 Select 'Save for later' if you want to save your shipment as a pending shipment to process later during the day, or on a future date.
 - a. A pending shipment must contain complete shipping information in order to process it later in the day or in the future.
 - b. Pending shipments will automatically expire 10 days after the date you created the shipment or the designed future date when creating the shipment
- 3 Click 'Ship' and you're done!

Rates & Transit Times (optional)				
	Amo	ounts are shown in INR		
Select	Service and Transit Time Your Rate			
	Click calculate to get rates and transit times.	Calculate		



Store details to ship fast

Prepare and maintain your documents with the FedEx Document Preparation Center to save time when shipping.



FedEx Global Trade Manager (GTM)

Learn about the documents required, estimated duties, taxes and regulatory details for your international shipment, and get country profiles and other relevant information with FedEx Global Trade Manager:

- a. Go to fedex.com/ke and click on 'Support' then choose 'Custom Tools'.
- b. Click on 'Go To Global Trade Manager'.
- c. The following options are available. Select the option(s) you are interested in, click 'Go' and login using your FedEx User ID and Password.

Option	Description
Find International Documents	Get help finding the necessary documents for your international shipment.
Estimate Duties and Taxes	Estimate the duties and taxes that will be levied against your international shipment.
Country Profiles	Get a snapshot of country information including demographics, business information and statistics.
Shipping Advisories	Get important regulatory information specific to your shipment.
Denied Party Screening	Identify individuals, companies, and other parties that have been denied international business transactions.
Harmonized Code Search	Find the World Customs Organization (WCO) tariff classification for your product.

Commercial Invoice

A Commercial Invoice (CI) is mandatory for all non-document shipments. Entering the information accurately helps ensure swift customs clearance. Please enclose one original invoice along with two copies of the invoice to your shipment, each with an original signature.

- Shipper/Exporter details: add the contact name, company name, full address and VAT number of the shipper.
- 2 Recipient/Consignee details: fill in the name, address (including postal code and phone number) of the recipient.
- of origin next to each corresponding product, in case the goods were made in more than one country. The country of origin is the country in which the goods were initially produced not the country from which they are exported.
- 4 **Quantities:** show individual and totals columns for:
 - **4A** the number of shipments and units
 - **4B** the units of measurement
 - **4C** weight

- **Description of goods:** give a complete description of the item(s). Generic descriptions are insufficient. Indicate:
- a. what it is
- b. what it is made of
- c. what the value of each item is
- d. how many/how much items
- e. how it will be used

For example: write "10 boxes of stainless steel screws for civil aircraft," rather than "civil aircraft parts."

6 Specify the currency: specify the unique three-letter code for each currency (e.g. USD, CAD). The dollar sign (\$) is insufficient, as several countries use it.

02.07.02			Export References (i.e. order no., invoice no., etc.): B1674					
John Smith Al Mirzam St Abou Dabi UAE			Recipient (complete name and address): Jane Yarwood Computer Labels Inc 1465 Oakland Avenue Interstate Industrial Park Memphis, US TN 38200					
Country of e England				(con	Importer - if other than recipient (complete name and address): As Above			
Country of n As above		3		AS A	pove			
Country of u USA	ltimate	destination:						
Federal Exp 400-7604-72		ternational Air	Waybill No.:		Currency: Euro			
Marks/Nos	No. of pkgs	Type of packaging	Full Description of goods	Qty	Units of measure 4B	Weight 4C	Unit Value	Total Value
1 of 1	1 4A	Brown Package	Camera-ready Artwork (For printing in USA.)	1	kg	2.5		125 EUR 6
	Total No. of Pkgs					Total Invoice Value		
	1					2.5		125 EUR
I declare all the information contained in this invoice to be true and correct Signature of shipper/exporter (type name and title and sign) Date: J Smith, Designer 02.07.02					Tick FOB C&F			

Note: Required Signature

Sign and date the Commercial Invoice, certifying that the details provided are true and are correct representations of the contents of the shipment. Ensure that all the information are consistent with the Air Waybill to avoid customs delays of your shipment. It is required to provide one original Commercial Invoice with two copies, all individually signed. We also recommend you to put a copy of the invoice inside one package. Please note that certain commodities may need extra documentation or export licenses.

Tracking

Find out the status of your shipment or get a proof of delivery by choosing the most convenient option.

fedex.com

- a. Go to the 'Track' section on the homepage of fedex.com.
- b. Enter up to 30 FedEx tracking numbers (one per line) to track the status of your shipment.

Advanced Tracking Options

Sign up for our advanced tracking options in the 'Track' section on fedex.com/ke, which will help you save time and monitor your shipments easily. You don't need to track each shipment separately.

FedEx Advanced Tracking

Get 24/7 access to information on your shipments. Customize your tracking views, and sort or search by ship date, delivery date, origin, recipient and more.

To access FedEx Advanced Tracking:

- a. Login using your FedEx User ID and Password. If you do not have a FedEx User ID and Password, please refer to page 12 for directions on creating them.
- b. Track your shipment with the dedicated tracking number (up to 30 at a time) or by any reference number related to your shipment.
- c. Obtain a proof of delivery by requesting a signature proof of delivery. This option includes a delivery confirmation and an image of your recipient's signature.
- d. View the proof of delivery for up to 30 tracking numbers.

FedEx Mobile

Go to fedex.com from your smart device to track your shipments.

- a. Receive the latest shipment updates, from pickup to delivery.
- b. Initiate a tracking request via text message tracking and follow a shipment via text.



Track

Our tracking tools give you control over shipments, by helping you stay informed so you can ship with confidence.

Other Tracking Options

Phone and Email

Call FedEx Customer Service at 800 722220 or email us at kenya@fedex.com

FedEx Mobile App

Download the FedEx Mobile app from Google Play or the App Store and access FedEx solutions anytime, from anywhere, using your mobile device.

- Track: enter your tracking number, and click 'Track' to monitor the status of your shipments.
- Get Rates & Transit Times: get a quick quote or specific rates, along with estimated delivery dates.
- Schedule a Pickup: contact us for a pickup, even when you're away from the office.
- Locate: get details of the nearest FedEx location.







Track by email

Email the tracking number or reference number for one or multiple shipments to kenya@fedex.com You can track up to 30 shipments at a time.

Specialized Solutions

FedEx Delivery Manager: a solution for e-commerce

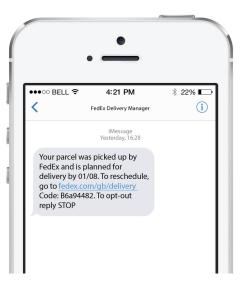
Let your customers receive their shipments when and where it is convenient for them, with FedEx Delivery Manager ⁽¹⁾.

- a. They will receive an email notification when the shipment has been picked up by FedEx.
- b. If they wish to change the delivery information, they can do so in a few simple steps on fedex.com.
- c. They can choose to have their shipment delivered as planned or delivered to their address at a later date or to another address; or delivered to a pickup point.

As a FedEx customer, you are automatically signed up for FedEx Delivery Manager, at no cost. Share your customer's contact details, email address and/or mobile phone, depending on the shipping application you use. A FedEx Customer Care Representative will assist you in checking and configuring your system.

This service is available for international B-2-C shipments (1) and varies by origin country and destination postal code.

Some of the industries that we cater to are fashion/ apparel, electronics and luxury goods. See how our services can help your business – talk to a FedEx Sales Representative or email kenya@fedex.com



FedEx Delivery Signature Options

Whether you need to prove the safe arrival of your valuable goods, need an adult's signature, or even when you do not want a signature at all, you have the flexibility to choose a specific signature option for your shipment.

The following delivery options(1) may be chosen at the time of booking your shipment:

Service	Description	Fees ⁽²⁾ (KES)
Indirect Signature Required	FedEx will obtain a signature from someone at the delivery address, from a neighbour or from a building manager. If no one is available to sign, FedEx will attempt to redeliver the package.	1. KES 210 per shipment
Direct Signature Required	FedEx will obtain a signature from someone at the delivery address only. If no one is available to sign, FedEx will attempt redelivery of the package.	2. KES 510 per shipment. Free for shipments to US and Canada above USD 500.00 declared value.
Adult Signature Required	FedEx will obtain a signature from any person of legal age at the delivery address, subject to the provision of a valid ID. If no one qualified to sign is available, FedEx will attempt to redeliver the package. Legal age will vary depending on the destination country/territory and is governed by local legal age of an adult, not the legal age to purchase specific products (i.e. alcohol).	3. KES 612 per shipment

⁽¹⁾ Visit http://www.fedex.com/ke/index.html for more details.

⁽²⁾ All fees are exclusive of VAT.

More Information

 $m{i}$ Go to the FAQ's section on fedex.com/ke, under the 'Support' tab on the homepage

Call FedEx Customer Service at 800 722220.

Condition of Carriage

All services offered by FedEx and further described in the service guide are subject to FedEx Conditions of Carriage for Middle-East, Africa and the Indian Subcontinent in effect at the time of shipment and as published on www.fedex.com/en-ke/conditions-of-carriage.html

Sanctioned Countries

Please visit fedex.com to see the list of countries impacted by export controls and sanctions.

